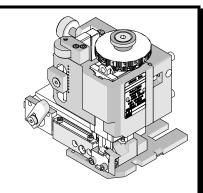


FineAdjust Applicator Applicator Tooling Specification Sheet Order No. 63902-7100



FEATURES

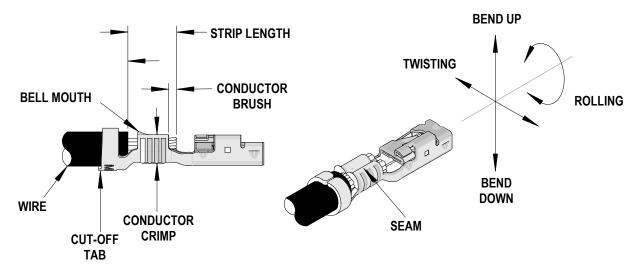
- Quick punch removal with the push of a button for fast and easy tooling change
- Applicator designed to industry standard mounting and shut height 135.80mm (5.346")
- Quick set-up time; plus the crimp height, track and feed adjustments can be set without removing the applicator from the press
- Fine adjustment allows users to achieve target with little effort by adjusting in increments of .015mm (.0006") for conductor crimp height and .063mm (.0025") for insulation height
- Independent adjustment rings allow users to quickly adjust the conductor or insulation crimp height without affecting each other
- Directly adapts to most automatic wire processing machines

SCOPE

<u>Products:</u> 2.30mm (.090") Sealed Female Terminal, 0.85-1.25 mm² metric wire.

Terminal Terminal		Wire Size	and Type	× Insulatio	n Diameter	Strip	trip Length	
Series No.	Order No.	mm²	Type	mm	ln.	mm	ln.	
	35407-6802	0.85	AVS	2.20-2.30	.087091	5.0-5.6	.197220	
35407		0.85	AVSS	1.80-1.90	.071075	5.0-5.6	.197220	
33407	33407-0002	1.25	AVS	2.50-2.60	.098102	5.0-5.6		
		1.25	AVSS	2.10-2.20	.083087		.197220	
★ See crimp specification for the individual Insulation Diameter.								

DEFINITION OF TERMS



Doc No. ATS-639027100 Release Date: 04-11-13 UNCONTRO
Revision: A Revision Date: 04-11-13

CRIMP SPECIFICATION

Terminal Series No.	Bell n	Bell mouth Cut-off Tab Maximum		► Conductor Brush				
Terminal Series NO.	mm	ln.	mm	ln.	mm	ln.		
35407	0.30-0.60	.012024	0.30	.012	0.30-0.80	.012032		
▶ Not to exceed above the conductor crimp height.								

Terminal	Bend up	Twist	Roll	Punch Width (Ref)				Seam	
Series No.	Degree		Degree		Conductor		Insulation		Seam shall not be
Series No.					mm	ln	mm	ln	open and no wire allowed
35407	3	3	3	5	1.90	.075	3.80	.150	out of the crimping area

After crimping, the crimp profiles should measure the following:

		Wire Size		Cond	Pull Force Minimum			
Term	Terminal Series No.	wire Size	Crimp	Height	Crimp Wi	dth (Ref.)	Full Force Willimum	
		mm ²	mm	ln.	mm	ln.	N	Lb.
	35407	0.85	1.14-1.26	.045050	1.90-2.10	.075083	127.5	28.66
	33407	1.25	1.30-1.42	.051056	1.90-2.10	.075083	166.7	37.48

							Insulation			
Terminal Series No.	Wire Size and Type		X Insulation Diameter		Single Wire Seal		Crimp Height (Ref)		Crimp Width (Ref.)	
	mm ²	Type	mm	ln.	Order No.	Color	mm	ĺn.	mm `	n.
	0.85	AVS	2.20-2.30	.087091	0359030023	B Red	3.60	.142	3.80-4.00	.150158
35407	0.85	AVSS	1.80-1.90	.071075			3.50	.138	3.80-4.00	.150158
30407	1.25	AVS	2.50-2.60	.098102		0339030023 Red	Neu	3.70	.146	3.80-4.00
	1.25	AVSS	2.10-2.20	.083087			3.60	.142	3.80-4.00	.150158

▶ Tool Qualification Notes:

- 1. Pull Force should be measured with no influence from the insulation crimp.
- 2. The above specifications are guidelines to an optimum crimp.

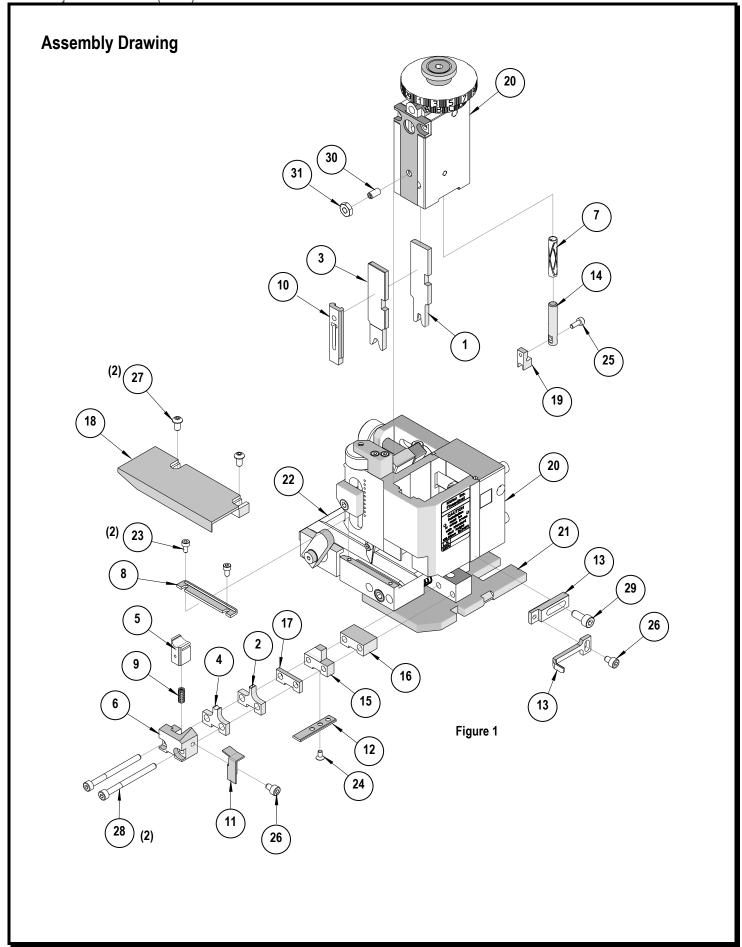
Doc No. ATS-639027100 **UNCONTROLLED COPY** Page 2 of 5 Release Date: 04-11-13 Revision Date: 04-11-13

PARTS LIST

Fine Adjust Applicator 63902-7100										
Item	Order No	Engineering No.	Description	Quantity						
		Perish	nable Tooling							
	63902-7170	63902-7170	Tool Kit (All "Y" Items)	REF						
1	63444-1929	63444-1929	Conductor Punch	1 Y						
2	63445-1974	63445-1974	Conductor Anvil	1 Y						
3	63454-0139	63454-0139	Insulation Punch	1 Y						
4	63445-3853	63445-3853	Insulation Anvil	1 Y						
5	63443-0037	63443-0037	Cut-Off Plunger	1 Y						
6	63443-0038	63443-0038	Front Plunger Retainer	1 Y						
		,	Components							
7	11-17-0022	1739-21	Hold Down Spring	1						
8	11-18-4083	60707-8	Feed Guide	1						
9	11-24-1067	4996-4	Cut-off Plunger Spring	1						
10	11-40-4039	8302-5	Front Plunger Striker	1						
11	63443-0009	63443-0009	Scrap Chute	1						
12	63443-0024	63443-0024	Key	1						
13	63443-0090	63443-0090	Wire Stop	1						
14	63443-0093	63443-0093	Shank	1						
15	63443-1718	63443-1718	18.80mm Height Spacer	1						
16	63443-2214	63443-2214	14.00mm Spacer	1						
17	63443-2317	63443-2317	3.85mm Spacer	1						
18	63443-6123	63443-6123	Rear Cover	1						
19	63443-7104	63443-7104	Terminal Hold Down	1						
			Frame							
20	63800-4901	63800-4901	Тор	1						
21	63801-3281	63801-3281	Base	1						
22	63801-4650	63801-4650	Track	1						
		H	lardware							
23	N/A	N/A	M3 by 6 Long SHCS	2**						
24	N/A	N/A	M3 by 6 Long FHCS	1**						
25	N/A	N/A	M3 by 8 Long SHCS	1**						
26	N/A	N/A	M4 by 6 Long SHCS	2**						
27	N/A	N/A	M4 by 12 Long BHCS	2**						
28	N/A	N/A	M4 by 50 Long SHCS	2**						
29	N/A	N/A	M5 by 12 Long SHCS	1**						
30	N/A	N/A	#10-32 by 3/8"Long Flat Point SSS	1**						
31	N/A	N/A	#10-32 Hex Jam Nut	1**						
*:	** Available from an industrial supply company such as MSC (1-800-645-7270).									

UNCONTROLLED COPY Doc No. ATS-639027100 Page 3 of 5 Release Date: 04-11-13 Revision: A

Revision Date: 04-11-13



Doc No. ATS-639027100 Revision: A Release Date: 04-11-13 Revision Date: 04-11-13

NOTES

- 1. Molex recommends an extra perishable tooling kit be maintained at your facility.
- 2. Verify tooling alignment by manually cycling the press and Applicator before crimping under power. Check that all screws are tight.
- 3. Slugs, Terminals, Dirt and Oil should be kept clear of work area.
- 4. Wear safety glasses at all times.
- 5. For recommended maintenance refer to the FineAdjust Manual.

CAUTION: This applicator should only be used in a press with a shut height of 135.80 mm (5.346"). Tooling damage could result at a lower setting.

CAUTION: To prevent injury never operate this Applicator without the guards supplied with the press or wire-processing machine in place. Reference the press or wire processing manufacturer's instruction manual.

CAUTION: Molex crimp specifications are valid only when used with Molex terminals, applicators and tooling.

Americas Headquarters Lisle, Illinois 60532 U.S.A. 1-800-78MOLEX amerinfo@molex.com Far East North Headquarters Yamato, Kanagawa, Japan 81-462-65-2324 feninfo@molex.com Far East South Headquarters
Jurong, Singapore
65-6-268-6868
fesinfo@molex.com

European Headquarters Munich, Germany 49-89-413092-0 eurinfo@molex.com Corporate Headquarters 2222 Wellington Ct. Lisle, IL 60532 U.S.A. 630-969-4550 Fax: 630-969-1352

Visit our Web site at http://www.molex.com

Doc No. ATS-639027100 Release Date: 04-11-13 **UNCONTROLLED COPY** Page 5 of 5 Revision: A Revision Date: 04-11-13