

Green Products

MBRD20150CT SCHOTTKY RECTIFIER

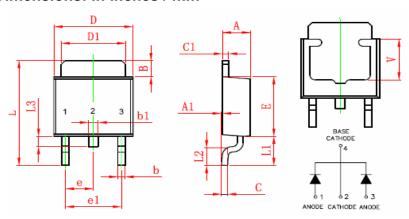
Applications:

- Switching power supply
- Converters
- Free-Wheeling diodes
- Reverse battery protection

Features:

- 150 °C T_J operation
- Center tap configuration
- Low forward voltage drop
- High purity, high temperature epoxy encapsulation for enhanced mechanical strength and moisture resistance
- High frequency operation
- · Guard ring for enhanced ruggedness and long term reliability
- This is a Pb Free Device
- All SMC parts are traceable to the wafer lot
- Additional testing can be offered upon request

Mechanical Dimensions: In Inches / mm



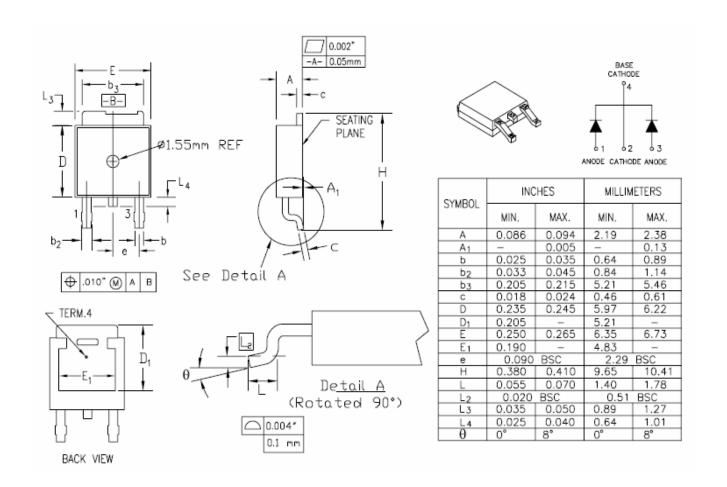
Symbol	Dimensions In Millimeters		Dimensions In Inches		
	Min.	Max.	Min.	Max.	
A	2.200	2.400	0.087	0.094	
A1	0.000	0.127	0.000	0.005	
В	1.350	1.650	0.053	0.065	
b	0.500	0.700	0.020	0.028	
b1	0.700	0.900	0.028	0.035	
С	0.430	0.580	0.017	0.023	
c1	0.430	0.580	0.017	0.023	
D	6.350	6.650	0.250	0.262	
D1	5.200	5.400	0.205	0.213	
E	5.400	5.700	0.213	0.224	
е	2.300	0 TYP. 0.091 TYP.		TYP.	
e1	4.500	4.700	0.177	0.185	
L	9.500	9.900	0.374	0.390	
L1	2.550	2.900	0.100	0.114	
L2	1.400	1.780	0.055	0.070	
L3	0.600	0.900	0.024	0.035	
V	3.800	REF.	0.150	REF.	

OPTION 1

[•] Weiqi Street, Airport Development Zone, Jiangning District, Nanjing, China 211113 🗏 (86) 25-87123907 •

[•] FAX (86) 25-87123900 • World Wide Web Site - http://www.sangdest.com.cn • E-Mail Address - sales@ sangdest.com.cn •

Green Products

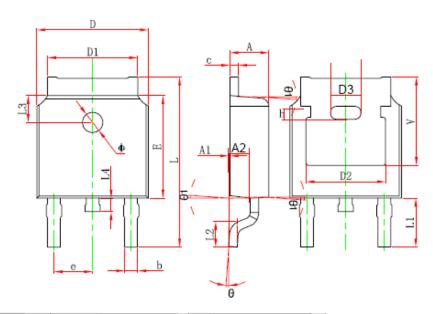


OPTION 2

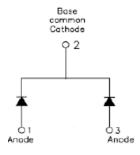
[•] Weiqi Street, Airport Development Zone, Jiangning District, Nanjing, China 211113 🗏 (86) 25-87123907 •

[•] FAX (86) 25-87123900 • World Wide Web Site - http://www.sangdest.com.cn • E-Mail Address - sales@ sangdest.com.cn •

Green Products



Symbol	Dimensions In Millimeters		Dimensions In Inches		
Symbol	Min.	Max.	Min.	Max.	
A	2.200	2.380	0.087	0.094	
A1	0.000	0.100	0.000	0.004	
b	0.710	0.810	0.028	0.032	
С	0.460	0.560	0.018	0.022	
D	6.500	6.700	0.256	0.264	
D1	5.130	5.460	0.202	0.215	
D2	4.830	REF.	0.190	REF.	
E	6.000	6.200	0.236	0.244	
е	2.186	2.386	0.086	0.094	
L	9.800	10.400	0.386	0.409	
L1	2.900	REF.	0.114 REF.		
L2	1.400	1.700	0.055	0.067	
L3	1.600 REF.		0.063	REF.	
L4	0.600	1.000	0.024	0.039	
Φ	1.100	1.300	0.043	0.051	
θ	0°	8°	0°	8°	
A2	0.910	1.110	0.036	0.044	
V	5.350 REF.		0.211 REF.		
D3	1.778	1.778REF. 0.070REF.		REF.	
h	0.762	762REF. 0.030REF.		REF.	
θ1	7°		7	•	



OPTION 3(CJ)

DPAK



Green Products

Marking Diagram:



Where XXXXX is YYWWL

MBR = Device Type D = Package type

20 = Forward Current (20A) 150 = Reverse Voltage (150V)

CT = Configuration

 SSG
 = SSG

 YY
 = Year

 WW
 = Week

 L
 = Lot Number

Cautions: Molding resin

Epoxy resin UL:94V-0

Ordering Information:

Device	Package	Shipping
MBRD20150CT	DPAK (Pb-Free)	2500pcs / reel

For information on tape and reel specifications, including part orientation and tape sizes, please refer to our Tape and Reel Packaging Specification.

Maximum Ratings:

Characteristics	Symbol	Condition	Max.	Units
Peak Inverse Voltage	V_{RWM}	-	150	V
Max. Average Forward	I _{F(AV)}	50% duty cycle @T _C =90°C, rectangular wave form	20	Α
Max. Peak One Cycle Non- Repetitive Surge Current (per leg)	I _{FSM}	8.3 ms, half Sine pulse	120	А

[•] Weiqi Street, Airport Development Zone, Jiangning District, Nanjing, China 211113 🗏 (86) 25-87123907 •

[•] FAX (86) 25-87123900 • World Wide Web Site - http://www.sangdest.com.cn • E-Mail Address - sales@ sangdest.com.cn •



Green Products

Electrical Characteristics:

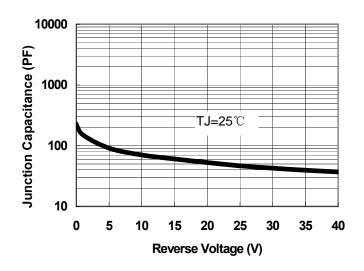
Characteristics	Symbol	Condition	Max.	Units
Max. Forward Voltage Drop	V_{F1}	@ 10A, Pulse, T _J = 25 °C	1.0	V
(per leg) *	V_{F2}	@ 10A, Pulse, T _J = 125 °C	0.95	V
Max. Reverse Current at DC condition (per leg)	I _{R1}	$@V_R = \text{rated } V_R$ $T_J = 25 ^{\circ}\text{C}$	1	mA
Max. Reverse Current (per leg) *	I _{R2}	$@V_R = \text{rated } V_R$ $T_J = 125 ^{\circ}\text{C}$	7.0	mA
Max. Junction Capacitance (per leg)	Ст	$@V_R = 5V, T_C = 25 \text{ °C}$ $f_{SIG} = 1MHz$	200	pF
Typical Series Inductance (per leg)	L _S	Measured lead to lead 5 mm from package body	8.0	nH
Max. Voltage Rate of Change	dv/dt	-	10,000	V/µs

^{*} Pulse Width < 300µs, Duty Cycle <2%

Thermal-Mechanical Specifications:

Characteristics	Symbol	Condition	Specification	Units
Max. Junction Temperature	T_J	-	-55 to +150	°C
Max. Storage Temperature	T_{stg}	-	-55 to +150	°C
Maximum Thermal Resistance Junction to Case (per leg)	$R_{ heta JC}$	DC operation	4.5	°C/W
Approximate Weight	wt	-	0.39	g
Case Style		DPAK		

Green Products



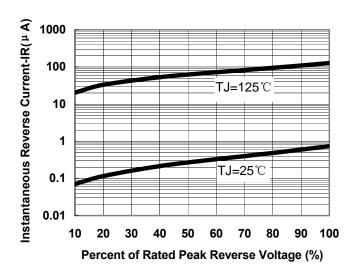


Fig.1-Typical Junction Capacitance

Fig.2-Typical Reverse Characteristics

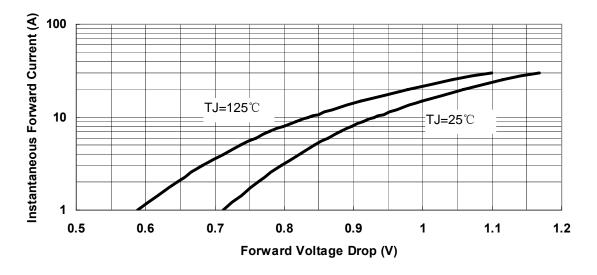


Fig.3-Typical Instantaneous Forward Voltage Characteristics

[•] Weiqi Street, Airport Development Zone, Jiangning District, Nanjing, China 211113 🗏 (86) 25-87123907 •

[•] FAX (86) 25-87123900 • World Wide Web Site - http://www.sangdest.com.cn • E-Mail Address - sales@ sangdest.com.cn •



MBRD20150CT

Technical Data
Data Sheet N0050, Rev. -

Green Products

DISCLAIMER:

- 1- The information given herein, including the specifications and dimensions, is subject to change without prior notice to improve product characteristics. Before ordering, purchasers are advised to contact the SMC Sangdest Microelectronics (Nanjing) Co., Ltd sales department for the latest version of the datasheet(s).
- 2- In cases where extremely high reliability is required (such as use in nuclear power control, aerospace and aviation, traffic equipment, medical equipment, and safety equipment), safety should be ensured by using semiconductor devices that feature assured safety or by means of users' fail-safe precautions or other arrangement.
- 3- In no event shall SMC Sangdest Microelectronics (Nanjing) Co., Ltd be liable for any damages that may result from an accident or any other cause during operation of the user's units according to the datasheet(s). SMC Sangdest Microelectronics (Nanjing) Co., Ltd assumes no responsibility for any intellectual property claims or any other problems that may result from applications of information, products or circuits described in the datasheets.
- 4- In no event shall SMC Sangdest Microelectronics (Nanjing) Co., Ltd be liable for any failure in a semiconductor device or any secondary damage resulting from use at a value exceeding the absolute maximum rating.
- 5- No license is granted by the datasheet(s) under any patents or other rights of any third party or SMC Sangdest Microelectronics (Nanjing) Co., Ltd.
- 6- The datasheet(s) may not be reproduced or duplicated, in any form, in whole or part, without the expressed written permission of SMC Sangdest Microelectronics (Nanjing) Co., Ltd.
- 7- The products (technologies) described in the datasheet(s) are not to be provided to any party whose purpose in their application will hinder maintenance of international peace and safety nor are they to be applied to that purpose by their direct purchasers or any third party. When exporting these products (technologies), the necessary procedures are to be taken in accordance with related laws and regulations..

[•] FAX (86) 25-87123900 • World Wide Web Site - http://www.sangdest.com.cn • E-Mail Address - sales@ sangdest.com.cn •